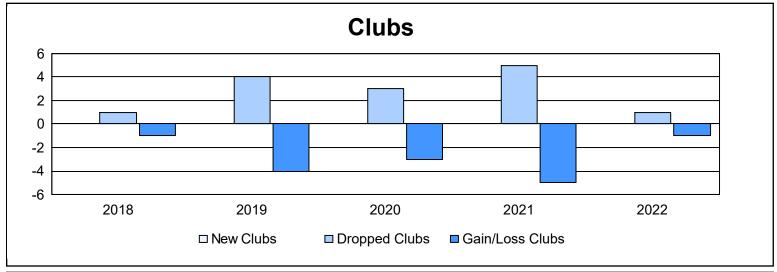
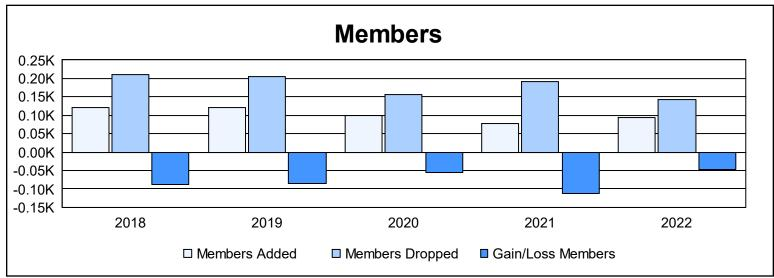
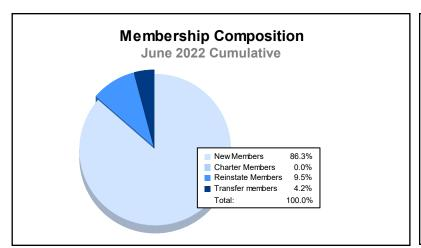
District 3 E

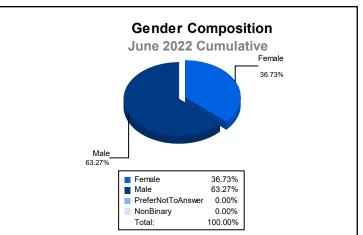
As of June 2022 Cumulative

Year	New Clubs	Dropped Clubs	Gain/ Loss Clubs	New Members	Charter Members	Reinstate Members	Transfer Members	Total Member Added	Total Members Dropped	Gain/ Loss Members
2017-2018	0	1	-1	114	2	4	2	122	211	-89
2018-2019	0	4	-4	100	0	9	13	122	206	-84
2019-2020	0	3	-3	52	1	19	28	100	155	-55
2020-2021	0	5	-5	71	4	1	2	78	191	-113
2021-2022	0	1	-1	82	0	9	4	95	143	-48
Average	0	3	-3	84	1	8	10	103	181	-78









MBR0065 Page 2 of 2 3/8/2023 9:28:01AM